

# Cyanide Analysis Guide



# **Cyanide Toxicity & Industrial Uses**

OI Analytical has been the leader in cyanide analysis instrumentation since 1990. Research supported by OI has made significant contributions to the science of cyanide analysis and the reliability of cyanide testing methods.

In this third edition of the Cyanide Analysis Guide we provide updated information on collecting and preserving samples, analytical interferences, and new ASTM and USEPA analytical methods.

Cyanide (CN<sup>-</sup>) is a highly poisonous ion that binds with the enzyme cytochrome C oxidase. This complex inhibits cellular respiration and energy production, resulting in cytotoxic hypoxia affecting the central nervous system (CNS) and heart. Death typically occurs from respiratory arrest following CNS failure. <sup>1, 2, 3</sup>

Cyanide compounds are used in a wide range of industrial applications. Hydrogen cyanide is used in the production of nylon 6/6 and methyl methacrylate plastics. Potassium or sodium cyanide are used in mining operations to leach gold from ore. Cyanide salts are used in metal plating baths for electroplating of brass, bronze, cadmium, copper, gold, silver and zinc.


Other industrial processes employing cyanide include; petroleum refining, steel production, microelectronics manufacturing, specialty chemical and pharmaceutical production.

The acute toxicity and wide spread industrial usage of cyanide makes environmental testing critically important. Intentional contamination of drinking water or food products with cyanide is also a potential Homeland Security threat.



# **Cyanide Analysis Chemistry**

Cyanide refers to a monovalent anion consisting of carbon and nitrogen atoms with triple covalent bonds.



Cyanide is very reactive and readily forms metal-cyanide complexes and organic compounds. The chemical composition of cyanide in environmental samples is affected by factors such as pH, temperature, trace metal content, and the presence of sulfur or sulfur compounds. A multitude of cyanide species of varying stability may be present in a sample. For these reasons cyanide testing can be a challenging analytical task.

Methods for the determination of cyanide are defined by the relative strength of metal complexes. From an analytical perspective cyanide compounds are broadly classified into three categories; total cyanide, available or weak acid dissociable (WAD) cyanide, and free cyanide.

Total
Cyanide

WAD
Cyanide


Strong Metal-Cyanide Complexes of Fe

Weak and Moderately Strong
Metal-Cyanide Complexes of
Ag, Cd, Cu, Hg, Ni and Zn

Free
Cyanide

Cyanide

Cyanide







Transition metals form strong bonds with the carbon atom of cyanide. Alkali metals form ionic bonds with the CN molecule. The relative stability of metal-cyanide compounds and complexes in water (listed in order of increasing stability) is presented below.

# **Cyanide Species**

- 1. Free Cyanide CN<sup>-</sup>, HCN
- 2. Simple Cyanide Compounds
- a) Readily Soluble NaCN, KCN, Ca(CN)<sub>2</sub>, Hg(CN)<sub>2</sub> b) Relatively Insoluble Zn(CN)<sub>2</sub>, CuCN, Ni(CN)<sub>2</sub>, AgCN
- 3. Weak Metal-Cyanide Zn(CN)<sub>4</sub><sup>2-</sup>, Cd(CN)<sub>3</sub>-,Cd(CN)<sub>4</sub><sup>2-</sup>
- 4. Moderately Strong Metal-Cyanide Complexes Cu(CN)<sub>2</sub>-, Cu(CN)<sub>3</sub><sup>2-</sup>, Ni(CN)<sub>4</sub><sup>2-</sup>, Ag((CN)<sub>2</sub>-
- 5. Strong Metal-Cyanide Fe(CN), 2-, Fe(CN), 4-, Co(CN), 4-, Au(CN), 7-, Hq(CN), 2-

### **Free Cyanide**

Free cyanide refers to the sum of hydrogen cyanide (HCN) and cyanide ion (CN<sup>-</sup>) in a sample. Free cyanide is bioavailable and toxic to organisms in aquatic environments. At a pH of 7 or less free cyanide consists entirely of HCN.<sup>4</sup> For analytical purposes free cyanide is defined as the amount of HCN liberated from a solution at pH 6.0.

### Weak Acid Dissociable (WAD) Cyanide

WAD cyanide refers to metal cyanide complexes (Zn, Cd, Cu, Hg, Ni, and Ag) that dissociate under weak acid conditions of pH 4.5 to 6.

### **Cyanide Amenable to Chlorination (CATC)**

CATC refers to cyanide complexes that dissociate and oxidize when exposed to chlorine under alkaline conditions. <sup>4</sup> CATC consists of free cyanide and weak acid dissociable cyanide complexes. Testing for CATC is intended to measure the effectiveness of cyanide destruction by chlorination. To determine CATC a sample is split into two portions, with one portion tested for total cyanide and the second portion treated with calcium hypochlorite (to destroy cyanide) prior to a total cyanide test. The difference in total cyanide contents constitutes CATC cyanide.

# Syanide Analysis Chemistry

# **Cyanide Analysis Chemistry**

### **Available Cyanide**

Available cyanide encompasses free cyanide and WAD cyanide complexes which dissociate under mildly acidic conditions of pH 3 to 6. Available cyanide is determined by ligand exchange pretreatment followed by flow injection analysis of the liberated CN<sup>-</sup>.<sup>4</sup>

### **Total Cyanide**

Total Cyanide refers to the sum of all cyanide-containing compounds in a sample, including free cyanide, WAD cyanide compounds and strong metal-cyanide complexes. Strong acidic conditions (pH<2) are required to dissociate strong metal-cyanide complexes and release free cyanide. Analytical methods for total cyanide determination employ an acid distillation or UV irradiation step to release free cyanide.<sup>4</sup>

### **Interferences**

There are a number of known interferences associated with cyanide methods that employ an acid distillation step. In fact, the USEPA Solutions to Analytical Chemistry Problems with Clean Water Act Methods <sup>5</sup> ("Pumpkin Guide") notes; "Next to oil and grease, cyanide is the pollutant for which the most matrix interferences have been reported to EPA." For accurate results it is important to select an analytical technique and method that are free of these interferences.

Sulfide - Sulfide when present in samples can cause low or high cyanide recoveries. Low recoveries are caused by sulfide reacting with cyanide to form thiocyanate. High recoveries occur when volatilized sulfide distills over and reacts with colorimetric reagents and is erroneously detected as cyanide.

Thiocyanate - Distillation of samples containing thiocyanate (SCN<sup>-</sup>) can result in low cyanide recoveries. Thiocyanate decomposes to oxidized sulfur compounds during distillation, which react with cyanide in the absorber solution and cause a negative bias.

Thiosulfate - Samples containing thiosulfate  $(S_2O_3^{2-})$  salts can react during acid distillation to form cyanate compounds and cause a negative bias.







Nitrate and Nitrite - Samples containing nitrate and/or nitrite and organic compounds can react during acid distillation to form cyanide and cause a positive bias.

Sulfite - Wastewater effluent samples that have been chlorinated and then de-chlorinated using sulfur dioxide will contain sulfites. Acidification of sulfite during distillation forms H<sub>2</sub>SO<sub>3</sub>, which decomposes to form SO<sub>2</sub> gas. This SO<sub>2</sub> gas is absorbed in the NaOH scrubber solution, (along with HCN gas), forming Na<sub>2</sub>SO<sub>3</sub>. Because a stream of air continuously passes through the NaOH scrubber, the absorbing solution contains sulfite (SO<sub>3</sub> <sup>2-</sup>), dissolved O<sub>2</sub> and CN<sup>-</sup>. The sulfite and oxygen will oxidize CN<sup>-</sup> forming cyanate (OCN<sup>-</sup>) resulting in a negative interference.

Oxidizing Agents - Chlorine, hypochlorite and other oxidizing agents will decompose most cyanides. If oxidizing agents are present during acid distillation they will react with cyanide and cause a negative bias. In cases where chlorine or another oxidant is known to be present, addition of a reducing agent such as ascorbic acid, sodium arsenite (NaAsO<sub>2</sub>), or sodium borohydride (NABH<sub>4</sub>) is recommended in some methods. Careful testing for cyanide recovery is necessary to avoid secondary reactions between the reducing agent and other substances that may be present in a sample.

# yanide Analysis Chemistry

# **Cyanide Analysis Methods**

An extensive list of cyanide analysis methods have been issued by the United States Environmental Protection Agency (USEPA), American Society for Testing and Materials (ASTM), International Standards Organization (ISO), and American Water Works Association (AWWA).

# Aquatic Free Cyanide ASTM Method D 7237-10 6

This method applies to free cyanide in aqueous wastewater and effluents. Free cyanide ions (HCN and CN<sup>-</sup>) and metal-cyanide complexes that dissociate into free cyanide at pH 6 to pH 8 in an aquatic environment are measured by this method using a FIA gas-diffusion technique with amperometric detection.

# Available Cyanide USEPA Method OIA-1677-09 7 & ASTM Method D 6888-09 8

These USEPA-approved methods are based upon a ligand-exchange, gas diffusion technique coupled with amperometric detection. The concentration of available cyanide in wastewater, effluents and drinking water may be determined by these methods.

# Methods for International Cyanide Management Code ASTM D 7728-11 9

This standard provides guidance on selection of analytical methods for implementation of the International Cyanide Management Code. Test methods in this guide cover the gold leaching process, environmental monitoring, protection of human health and aquatic wildlife.

# Recovery of Aqueous Cyanides by by Extraction from Mine Rock and Soil ASTM D 7572-11a 10

This standard provides guidance on the collection, extraction, and preservation of mine rock and soil samples for cyanide analysis of the extracts.







### Standard Test Methods for Cyanides in Water ASTM D 2036-09 11

This standard covers test methods for determination of cyanides in water. Methods for total cyanide after distillation, cyanides amenable to chlorination (CATC), and weak acid dissociable (WAD) cyanides are included.

# Total Cyanide USEPA Method 335.4

This method employs acid distillation to break down strong metal cyanide complexes and release HCN gas, which is trapped in a scrubber solution. This solution is colorimetrically analyzed using chloramine-T and pyridine-barbituric acid reagents.

### Total Cyanide ASTM Method D 7511-09e2 12

This USEPA-approved method uses in-line UV digestion to break down strong metal cyanide complexes and release HCN gas, followed by gas diffusion separation and amperometric detection. ASTM D 7511-09e2 can be used for analyzing wastewater samples for NPDES compliance reporting.

# Total Cyanide ISO-14403:2002 13

This method is used to determine total cyanide in water samples using a colorimetric flow injection analysis technique. Amperometric detection is also allowed as an option in this method.

# Total Cyanide ASTM Method D 7284-08 14

In this method total cyanide is determined by conducting a preliminary acid distillation step using a Midi or Micro distillation apparatus, followed by flow injection analysis, gas-diffusion separation and amperometric detection.

# yanide Analysis Methods

# CNSolution™ 3100 Cyanide Analyzer

The CNSolution<sup>™</sup> 3100 Laboratory Cyanide Analyzer is a compact, modular system for flow injection analysis of available or total cyanide.


### **Available Cyanide**

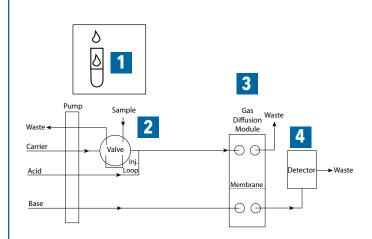
The CNSolution measures available cyanide by a ligand-exchange, gas diffusion technique coupled with amperometric detection in accordance with USEPA Method OIA-1677-09 and ASTM D 6888-09. This non-distillation technique provides accurate measurement of available cyanide in the presence of thiocyanate, sulfite and thiosulfate interferences. A sulfide removal acidification reagent is added in-line to samples containing this interference. A schematic drawing of the CNSolution highlighting the principal steps of the ligand-exchange, gas diffusion cyanide analysis technique is presented below.











- Ligand exchange Pretreatment MCN<sup>-</sup> + LE—>MLE + CN<sup>-</sup>
- Acidification  $CN^- + H^+ \longrightarrow HCN (g)$
- HCN HCN HCN

  CN- CN- CN- Membrane
- Amperometric Detection  $2 \text{ CN}^- + \text{Ag} \qquad \text{Ag}(\text{CN})^- + \text{e}^- \text{ at } + 0.0 \text{ V}$

## **Principle of Operation**

For available cyanide measurement, samples are treated with ligand exchange reagents to liberate the cyanide ion (CN<sup>-</sup>) (1). A sample is then injected into a carrier stream and acidified (2). Under acidic conditions CN<sup>-</sup> converts to hydrogen cyanide (HCN) and diffuses across a hydrophobic membrane into a basic acceptor solution (3), where it converts back to CN<sup>-</sup> and is carried into the flow cell of an amperometric detector. Cyanide ions react with a silver electrode and generate current proportional to the cyanide ion concentration (4). WinFlow software displays the detector response in realtime as a peak as the sample passes through the flow cell. The resulting peak height is proportional to cyanide concentration present in the sample.

# CNSolution™ 3100 Cyanide Analyzer

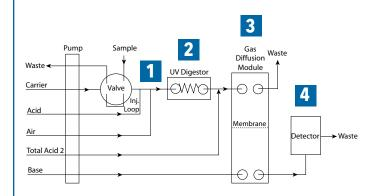




# **Total Cyanide**

The CNSolution 3100 measures total cyanide by a UV digestion, gas diffusion technique coupled with amperometric detection in accordance with ASTM Method D 7511-09e2. This non-distillation technique is particularly effective for applications where thiocyanate is present to avoid cyanide loss or positive interference. ASTM D 7511-09e2 is USEPA-approved for analysis of wastewater samples for NPDES compliance reporting. A schematic drawing of the CNSolution 3100 highlighting the principal steps of the UV digestion, gas diffusion cyanide analysis technique is presented below.





- Acidification  $CN^- + H^+ \longrightarrow HCN (g)$
- Ultraviolet Light Digestion  $Fe(CN)_{5}^{3^{-}} + H^{+h\nu} \longrightarrow 6 HCN (g) + Fe^{3+} (ag)$
- HCN HCN HCN HCN CN- Membrane
- Amperometric Detection  $2 \text{ CN}^- + \text{Ag}$   $Ag(\text{CN})^- + e^-$  at + 0.0 V

# **Principle of Operation**

For total cyanide measurement, a sample is injected into a carrier stream, segmented and acidified. Under acidic conditions the weak acid dissociable cyanide complexes convert to HCN (1) and the strong metal-cyanide complexes are exposed to ultraviolet light in the UV digestion module (2) where they break down and release HCN. The HCN gas from all cyanide species present in the sample diffuses across a hydrophobic membrane into a basic acceptor solution (3), where it converts back to CN<sup>-</sup> and is carried into the flow cell of an amperomtric detector. Cyanide ions react with a silver electrode and generate current proportional to the cyanide ion concentration (4). WinFlow software displays the detector response in realtime as a peak as the sample passes through the flow cell. The resulting peak height is proportional to cyanide concentration present in the sample.

# CNSolution™ 3100 Cyanide Analyzer

# Total Cyanide - USEPA Method 335.4

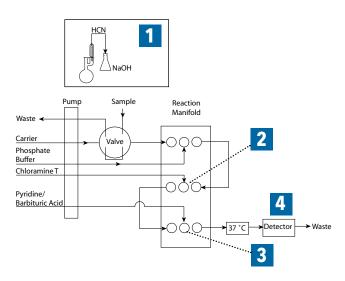
The CNSolution 3100 measures total cyanide in post-distillation samples by a colorimetric reaction involving chloramine-T and pyridine/barbituric acid reagents, followed by spectrophotometric measurement at 570 nm. The USEPA notes a potential drawback of method 335.4 in their publication; Solutions to Analytical Chemistry Problems with Clean Water Act Methods stating; "If sulfite and thiosulfate are present there is no way to accurately determine cyanide if heat is applied. In these situations a non-distillation method such as D6888-04, or method OIA-1677 may be used." A schematic drawing of the CNSolution configured to perform USEPA Method 335.4 is presented below.











- 2 Hour Sulfuric Acid Distillation  $MCN^- + H_2SO_4 \longrightarrow HCN (g)$
- 2 HCN + NH<sub>2</sub>Cl → NCCl
- NCCI+  $C_5H_5N / C_4H_4O_3N_2 \longrightarrow$  (red-colored complex)
- 4 Photometric Detection at 570 nm

# **Principle of Operation**

Samples to be analyzed must undergo a preliminary 2 hour sulfuric acid distillation step to breakdown cyanide complexes and release HCN gas, which is trapped in a sodium hydroxide scrubber solution (1). This NaOH solution is injected into a carrier stream and reacted with chloramine-T (2), converting the cyanide ion to cyanogen chloride. A pyridine and barbituric acid reagent is then reacted with cyanogen chloride (3) producing a red-colored complex which passes through a 37 °C heater and into the flow cell of a photometric detector for measurement at 570 nm (4). WinFlow software displays the detector response in real-time as a peak. The resulting peak height is proportional to the cyanide concentration present in the sample.

# CNSolution™ 9310 Cyanide Analyzer

The OI Analytical CNSolution™ 9310 On-line Cyanide Analyzer is designed to measure available cyanide in precious metal leaching solutions by U.S. EPA Method OIA-1677 and ASTM D 6888-09. The gasdiffusion amperometry technique in these methods has been demonstrated to be free of interferences from copper and metallic sulfides in precious metal leaching solutions. On-line monitoring with the CNSolution 9310 enables gold and silver mills to reduce cyanide consumption and operating costs associated with the cyanidation process.

The CNSolution 9310 supports measurement and control of cyanide in multiple cyanidation unit operations as shown in the process diagram below.

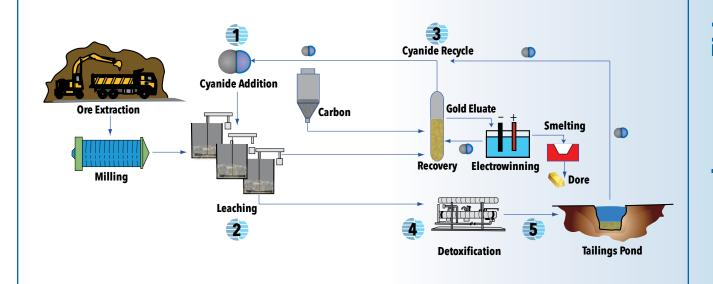












# **References & Links**

Publications and website links referenced within this guide along with additional sources of information on cyanide analysis are detailed below.

## References

- <sup>1</sup> Draft Toxicological Profile for Cyanide, U.S. Dept. of Health and Human Services, Agency for Toxic Substances and Disease Registry, September, 2004.
- <sup>2</sup> Cyanide Hazards to Fish, Wildlife, and Invertebrates: A Synoptic Review, R. Eisler, U.S. Fish and Wildlife Service, Biological Report 85(1.23), December, 1991.
- <sup>3</sup> Public Health Goal for Cyanide in Drinking Water, California Environmental Protection Agency, Pesticide and Environmental Toxicology Section, December, 1997.
- <sup>4</sup>D 6696-05 Standard Guide for Understanding Cyanide Species, ASTM International, 2005
- <sup>5</sup> Solutions to Analytical Chemistry Problems with Clean Water Act Methods, USEPA Office of Science and Technology, March 2007.
- <sup>6</sup> D 7237-10 Standard Test Method for Aquatic Free Cyanide with Flow Injection Analysis (FIA) Utilizing Gas Diffusion Separation and Amperometric Detection, ASTM International.
- <sup>7</sup> Method OIA-1677-09 Available Cyanide by Flow Injection, Ligand Exchange, and Amperometry, EPA-821-R-99-013; U.S. Environmental Protection Agency, August 1999.
- <sup>8</sup> D 6888-09 Standard Test Method for Available Cyanide with Ligand Displacement and Flow Injection Analysis (FIA) Utilizing Gas Diffusion Separation and Amperometric Detection, ASTM International
- <sup>9</sup>D 7728-11 Standard Guide for Selection of ASTM Analytical Methods for Implementation of International Cyanide Management Code Guidance, ASTM International.
- <sup>10</sup> D 7572-11a Standard Guide for Recovery of Aqueous Cyanides by Extraction from Mine Rock and Soil, ASTM International.
- <sup>11</sup> D 2036-09 Standard Test Methods for Cyanides in Water, ASTM International.







<sup>12</sup>D 7511-09e2 Determination of Total Cyanide by Segmented Flow Injection/ On-Line UV Digestion-Gas Diffusion with Amperometric Detection, ASTM International.

<sup>13</sup> ISO-14403:2002 Water quality-Determination of total cyanide and free cyanide by continuous flow analysis, International Organization for Standardization.

<sup>14</sup>D 7284-08 New Standard Test Method for Total Cyanide in Water by Midi or Micro Distillation followed by Flow Injection Analysis with Gas Diffusion Separation and Amperometric Detection, ASTM International.

# Links

American Society of Testing & Materials; www.astm.org

Cyanide and Science; www.cyantists.com

International Cyanide Management Code; www.cyanidecode.org

National Mining Association; www.nma.org

International Organization for Standardization (ISO); www.iso.org

National Environmental Methods Index; www.nemi.gov

USEPA Clean Water Act Methods "Pumpkin Book"; www.epa.gov/waterscience/ methods

# References & Links



OI Analytical is a brand of Xylem, whose 12,000 employees are addressing the most complex issues in the global water market.



151 Graham Road PO Box 9010 College Station, Texas 77842-9010

(979) 690-1711 (800) 653-1711 USA/Canada FAX (979) 690-0440

www.oico.com E-mail: oimail@oico.com

Publication 29680212